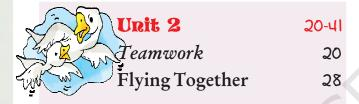
CONTENTS

iii

Unit 1 2-19
Ice-cream Man 2
Wonderful Waste! 10

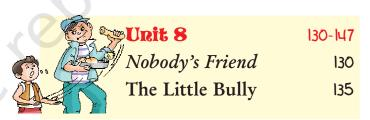
Foreword



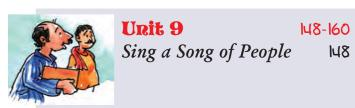








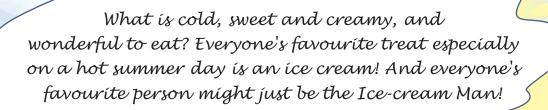












When summer's in the city,
And brick's a blaze of heat,
The Ice-cream Man with his little cart
Goes trundling down the street.

Beneath his round umbrella, Oh, what a joyful sight, To see him fill the cones with mounds Of cooling brown and white:

> Vanilla, chocolate, strawberry, Or chilly things to drink From bottles full of frosty-fizz, Green, orange, white, or pink.

His cart might be a flower bed, Of roses and sweet peas, The way the children cluster round As thick as honeybees.







RACHEL FIELD



Reading is Fun

1. In which season is ice cream popular?

- 2. Who feels joyful on seeing the Ice-cream Man?
- 3. Name the different flavours of ice cream the Ice-cream Man has in his cart.
- 4. What are the two things that the Ice-cream Man is selling?
 - $5. \ \ What is the ice-cream cart compared to in the poem?$

Let's Write

Having an ice cream on a hot summer day is exciting and enjoyable.

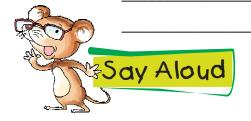
1. Write about some of the excit	ing and enjoyable things that
one can do in the winter seaso	on.
<u> </u>	



2. List as many summer activities as you can.



3. Now group these activities into indoor and outdoor activities.



Circle the words where you get a zzzzz sound. One is done for you.

honeybe	es		
price	prize	maze	face
rice	rise	blaze	fizz
lazy	lacy	busy	racy
raise	rays	race	ace
chase	this	these	frosty





1. Listen and tell the sounds that these words in the poem produce.

	cart	
Ţ	drinks	

Can you make these sounds?

2. What are some of the different sounds you hear when the Ice-cream Man comes?

Find Out and Write a Report

Here is a report on Uncle Lal's farm.

Father took me to visit Uncle Lal's dairy farm. I saw all of Uncle Lal's cows. He has fifty cows. They eat grass in the big green farms. In the evening the farmers bring them to the barn to be milked. Uncle Lal sells his milk in the city.

When writing a report, remember to do these things

- Think of a good title. Write it correctly.
- Keep to your subject.
- Tell things in the right order.
- Make your paper look neat.

In groups of four, write a report on different brands of ice creams available in your area.

You may use the following clues.

- > Start with a short introduction which contains the topic.
- Then list the ice cream brands available in your area.


6 Marigold

Next, say which are the common flavours of ice cream in each of the brands.

Under each brand, find out which flavours are being sold the most. Also find out their prices.

Finally, write which do you think is the most popular ice cream.





1. Colour the boxes that have rhyming words.

city cart heat street blows goes do go

hard yard bowl doll

cow so label table

sky my play obey

race face write night



2	. What do the	following wor	ds describe in	the poem?	
	joyful				_
	little				_
	round				_
	That are the ollowing?	describing wo	rds used in t	he poem for t	the
			mour	ıds	
			 flavoı	ır	
			 cluste	er	
	Fun Time				
)			
1	. Colour the mentioned in	boxes with each.	the colours	of the flavou	ırs
	chocolate	vanilla	orange	black curra	nt
	strawberry	raspberry	butterscotch	pista	
2	. Draw and co	lour your drea	am ice cream.		
		9	ting describin ze, how it looks	0	K / 1 / 1
					The second second
					Was a second
				<i>\</i>	
					(2)6

8					
	ariaold				

3. Have you ever eaten *kulfi*, the ice cream from North India?

The following sentences describe how it is served but they are not in the correct order. Write the correct number before each sentence.



____ He scoops out the *kulfi* on a plate.



____ Then he pours some sweet syrup over it and serves it.




____ The *kulfiwala* takes the *kulfi* mould out of the pitcher.



____ He arranges some falooda around it.





an idea flashed across his mind.

He took all the vegetable bits, washed them and cleaned them well.

Then he cut them into long strips. He put them in a huge pot and placed it on the fire to cook. Next, he ground some fresh coconut, green chillies and garlic together. He added



this paste and some salt to the cooking vegetables.

A tempting smell started coming from the pot.

Now he whipped some curd and added it to the curry. He also poured a few spoonfuls of coconut oil and decorated the dish with curry leaves.

Lo and behold! The new dish was ready. The cook served this new dish to the guests that evening.

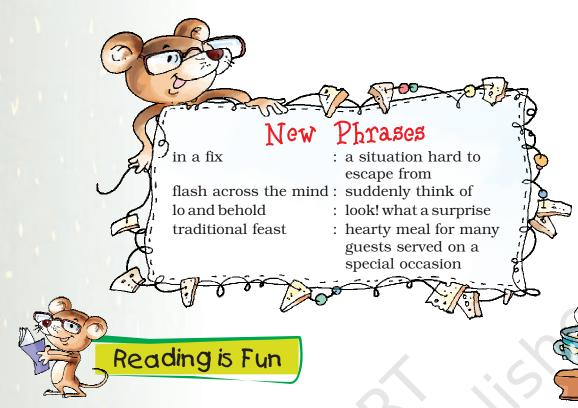
Everyone was eager to know the name of the new dish. The cook thought and thought. Then a name came to

his mind. He named it avial (uh-vi-ul).

Avial became famous all over Kerala and is now one of the dishes in a traditional Kerala feast. And imagine, it all came from a basket of waste!



AVIAL



- 1. What were the preparations in the palace for?
- 2. Why did the Maharaja go into the kitchen in the afternoon?
- 3. What had the cook planned to do with the vegetable scraps?
- 4. Ingredients are the things that are used to make a dish. Circle the ingredients of *avial* in the box below.

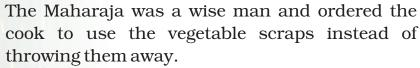
chillies	groundnut	wood	vegetable scraps
coconut	roasted peanuts	curd	pot
garlic	broken bangles	basket	curry leaves

- 5. State whether the following are True or False.
 - (i) The king had ordered a dinner in the palace.
 - (ii) No one had heard of or tasted avial before.
 - (iii) The cook had planned to make another dish using the vegetable scraps.____

Marigold

	1. A recipe is a list of directions to prepare a dish. The following sentences are not in order for preparing <i>avial</i> . Number them in the correct order.
	Grind some coconut, green chillies and garlic.
	Cut the vegetable scraps into long strips.
	1 Wash and clean the mix of vegetable bits.
	Decorate with curry leaves.
	Whip some curd and mix it in.
	Pour some coconut oil on top.
	Avial is ready.
	2. Given in the box are some things that children do after they reach home from school.Choose five things that you do when you reach home
	from school. Write them in order.
7.0 TZ	pack school bag put away school bag have lunch read a story book chat with mummy about school sleep for a while wash up
	do the home work watch TV
	go to play change out of school uniform
	First, I
	Then, I
	Next, I
	After that, I
	Finally, I
	Marigold 13







- Name some of the things which are thrown away at home or in school.
- Sit in groups of four and think of interesting ways in which they can be made useful.
- Put up your findings on the class board.



Pair work

1. Some words have more than one meaning.

For example, point —

Meanings: noun a dot in print or writing, full stop,

decimal, the number you score in

a game

verb to show or call attention to something

Look up the following words in the dictionary. They may have more than one meaning. List these meanings.

ground	
survey	
scrap	
sternly	
tempting	



2. Make new words by adding/dropping a few letters from the root word. Some are done for you.

	-ed	-ing	-er	-est
pound			×	×
try	tried		×	×
large	×	×		
new	×	×		
tasty	tasted	tasting	tastier	
wise	×	×		
stare			×	×
clean				

Do any of these words use all of four endings? _____



- 1. Name food that is made in your home
 - (i) for a feast/ festival.
 - (ii) when you are unwell.
 - (iii) everyday.

Share the information with your friends.

2. Avial is a dish made in Kerala.

Do you have a similar dish in your state made from a mix of many vegetables?

- What is it called? _____
- Note down the ingredients used to make it.
- Write down the recipe.
- Present attractively and display on the class board. You can draw and stick pictures too.

2019-2020



Marigold



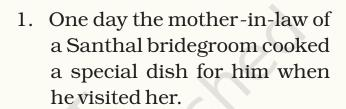
Bamboo Curry

Have you ever eaten a dish made of bamboo?

Let's read this picture story and find out which part

of bamboo can be cooked and eaten.







2. "This curry is delicious. What is it?" The mother-in-law pointed at the bamboo door.



3. Next morning, just as he was about to leave, he remembered that there was no bamboo in his village.



- 4. So he removed the bamboo door and carrying it with him left for his home.
- 5. On reaching his village, he told his wife, "Make curry with this bamboo door."

6. She was shocked. "How can I make curry out of a bamboo door?"



7. "Come, I'll help you by chopping up the bamboo," he said.



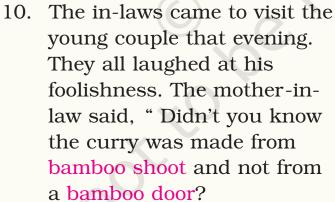
8. His wife boiled it and boiled it.

Later when her husband tasted it he said, "It's too hard to eat. You don't know how to cook."



9. His wife added more water and boiled it and boiled it.

"It's still too hard. I can't eat it."



(A Santhal folk tale)



Marigola

Did you know this?



- 1. Complete the sentences meaningfully.
 - (i) The bridegroom left with the door of his in-laws' house because it was made of _____ and there was no bamboo in his _____.
 - (ii) The bridegroom was unable to have bamboo curry in the end because _____
- 2. Word hunt

Fill in the blanks with words from the story.

- (i) The bridegroom went to visit his _____.
- (ii) The mother-in-law pointed ______the bamboo door.
- (iii) He stayed the night _____ his in-laws.
- (iv) He carried the ______back with him.
- (v) The curry was made _____bamboo shoots.



im-pa-tient (im-pay-shnt)

de-li-cious (di-li-shius)

bo-iled

cho-pped

bam-boo

be-gan



Teacher's Page

UNIT I

Poem: Ice-cream Man **Story**: Wonderful Waste! **Picture Story**: Bamboo Curry

THEMES

Recycling waste Folk tales Multi-cultural approach to food To avoid wastage of food

READING TIME

In every country of the world, there are stories which have been handed down from grandparents to grandchildren or which have been sung by mothers to their babies. These stories are called folk tales and tell us about the customs and culture of the place they are set in.

A Kerala folk tale and a Santhal folk tale have been retold in this unit. The teacher should encourage children to read folk tales from different parts of the country. The mother tongue can be given its due place by being used for discussion and understanding, along with teaching of English.

The Poem and Say Aloud activities should be done through imitation — the teacher first and then the children. Poems could be recited in groups. They may also be presented through dramatisation, actions etc. in the school assembly. The children can make big cutouts of ice creams and vegetables or dress up as particular vegetables or ice-cream and recite the poem. You could think of a suitable rhythm for the poem.

CONVERSATION TIME

The Let's Talk section can begin with a discussion started by the teacher, in this case on environment and recycling of waste. This can be done with the help of a practical example of children making paper bags from old newspaper. These bags could be given to the neighbourhood provision store to be used instead of plastic bags. Remember, paper bags are environment friendly. Old newspapers can also be used to make envelopes of different sizes and masks for school plays.

WRITING TIME

When we use several sentences to tell others about something that we have seen, read, heard or done, it is called a report. For Report Writing the teacher, along with the children, should first go through the report on Uncle Lal's farm. The children can then do the guided report on ice creams available in their area or on food, toyshops, soaps, some animal, care of pets etc.

PROJECT WORK

A creative activity should be followed by a presentation before the entire class. The poems, recipes, the findings of any task etc. could be done as group activities and presented or displayed in the classroom. This sharing is as important an experience as any individual activity.

2019-2020